## F . N ALIIM



00.ma

 PROPERTY BOXES TRUCK BEDS SERVICE BODIES

U

n

TV

顾

ROCKWEILER

APPL.

 UNDERBODY BOXES CROSS-OVER BOXES LOW PROFILE SIDEBOXES • RV BOXES ABOVE BODY SIDEBOXES

# BOXES

.

Eal

# Think Of Our Boxes / Version Of

#### At ALUM-LINE We Think That

It's Important for you to feel that your tools and equipment are safe. Whatever your truck, pickup, semi, delivery, step van or RV, we can supply you with the box that will last a lifetime and secure your possessions.

We offer many types of boxes: Side Boxes, Low Profile Boxes, Cross Over Boxes, Underbody Boxes, RV Boxes, and Truck Beds. We offer many standard boxes to choose from. But, we'll make whatever you need if you don't see it here.

#### **BRINGING YOU THE BEST...**

When you say "ALUM-LINE" you've said it all. There are a lot of imitators out there, but no one builds it right like ALUM-LINE.

From the latches to the lids and everything in-between, you just can't beat the quality and the value of ALUM-LINE BOXES. We use the very best materials in our fine products and we don't cut corners in workmanship.

This all adds up to a box you can count on day after day, year after year. They just keep doing the job for you. After all, isn't that what you expect from a quality investment? ALUM-LINE... It's the best, bar none.

#### Standard Features On All ALUM-LINE Boxes

- 1. Heavy-duty aircraft grade aluminum.
- Treadbrite finish. Smooth mill finish available at no additional cost. Other gauges available for special requirements.
- 3. All boxes equipped with stainless steel latches and key locks.
- Five year workmanship warranty on manufactured items. Twenty year warranty on aluminum metal to original owner.
- 5. Single source your aluminum needs with ALUM-LINE.

We will do all types of custom applications.

# Note: Please specify with the letter "S" after model # for smooth aluminum finish

The people at ALUM-LINE understand product satisfaction. We use our own products everydayl An ALUM-LINE tool box is an investment that you make only once. And, our durable boxes are the right investment in quality. Our goal is providing the best constructed aluminum boxes in the industry, with strong commitment to your satisfaction. We deliver a product that far exceeds competitors standards. If you want a box that is worry free and durable enough for everyday use. Alum-Line is the one for you. use, ALUM-LINE is the one for you.



#### **UNDERBODY BOXES**

Underbodies are available to fill any space requirement you may have. ALUM-LINE boxes have the strength to stand up to all types of rugged use. Stainless steel recessed latches provide optimum security and machine chains suspend the door when open. Have your door swing to the side at no extra cost. Use in single or multiple applications. The sizes listed are also available in a top opening lid. Factory mounting brackets in steel or aluminum are available.



#### Standard Features:

 1. 100 aircraft grade treadbrite. aluminum (.125 smooth available same cost).

- Interlocking with rubber gasket.
  Drop down doors with chain hangers
- (swing to side also available same cost).
- Continuous aluminum hinges. Strap hinge on special applications.
- Key lock recessed stainless steel T-handle latches, two latches on 4" boxes and larger.

Model#	Size	Weight
	Height x Depth x Length	LBS.
UB2412	12" x 12" x 24"	18UPS
UB2416	16" x 16" x 24"	24 UPS
UB2418	18" x 18" x 24"	28UPS
UB3018	18" x 18" x 30"	34UPS
UB2424	24" x 24" x 24"	40UPS
UB3612	12" x 12" x 36"	24UPS
UB3616	16" x 16" x 36"	36UPS
UB3618	18" x 18" x 36"	40UPS
UB3624	24" x 24" x 36"	55
UB4812	12" x 12" x 48"	30UPS
UB4816	16" x 16" x 48"	40UPS
UB4818	. 18" x 18" x 48"	52UPS
UB4824	24" x 24" x 48"	65
UB6024	24" x 24" x 60"	80

Any Custom Length, Width & Height Available







#### **CROSS-OVER BOXES**

ALUM-LINE cross-over boxes are built with commercial use in mind. Starting with heavy gauge aluminum and seams that are welded both inside and out, where you need it most. Durable hardware includes stainless steel paddle latches and smooth operating gas prop lids. The lids are also reinforced with tubing on the inside for the weight that may get stacked on top.

#### Standard Features:

- .080 gauge aircraft grade aluminum, welded seams.
- Treadbrite aluminum construction (smooth aluminum available).
- 3. Heavy-duty continuous hinge.
- 4. All boxes shipped with key locks.
- 5. Heavy-duty gas props on all lids.
- Stainless steel paddle handles on all lids (double connecting latch on full lid boxes with adjustable catches).
- 7. Tight fitting lids with rubber gaskets.
- 8. Aluminum sliding storage tray on teflon sliders
- Choose from three styles of lids: full lid\_split lid\_split lid toward cab.

nor,	shur	nor,	shur	nçı	LOW	/ CII CI	CCH2.

Model#	Size	Weight
L	ength x Depth x Width	LBS.
Full Size		
Trucks		
CBF1610	70" x 16" x 10"	60UPS
CBF2014	70" x 20" x 14"	70
CBF2020	70" x 20" x 20"	90
CBF3014	70" x 30" x 14"	94
CBF3020	70" x 30" x 20"	112
Mini-Trucks		
CBM6114	61" x 20" x 14"	68UPS
CBM5914	50" x 20" x 14"	65UPS
CBM3014	59" x 30" x 14"	84
011 1		11-1-1-

Other Lengths, Widths & Depths Available

#### Visit Our website At: www.alumline.co

# ls Your Own Personal Fort Knox

#### LOW PROFILE SIDE BOXES

A perfect match with crossovers or sizes to run the full length of your pickup rail. Gas prop lids for smooth operation. Key lock stainless steel paddle handle latches provide reliable security.


#### Standard Features:

- .080 gauge aircraft grade aluminum. Welded seams.
- Treadbrite aluminum construction. Smooth also available.
- 3. Heavy-duty gas props to lift lids. Drop
- lip lid to provide maximum weather protection. 4. Heavy-duty continuous aluminum hinge.
- 5. Tight fitting doors with rubber gaskets.

Mount depth	8"	
Overall depth	12"	
Inside width	9"	
Overall width	12"	



Model#	Size	Weight
	<b>Overall Length</b>	LBS.
LPB48	48"	35UPS
LPB72	72"	52UPS
LPB96	96"	70



#### **RV BOXES**

Designed for full viewing out the rear window. ALUM-LINE RV boxes accommodate fifth wheel application while giving you maximum storage capacity. The notched lid allows you to fit the box tight to the front of your vehicle. Interlocking paddle latches allow the box to be opened from either side. Slope top available at no extra cost.

#### Standard Features:

- 1. Heavy-duty .080 treadbrite or
- .100 smooth aluminum.
- 2. Continuous aluminum hinge.
- 3. Gas props on lid.
- 4. Key lock, stainless steel double
- connecting latch with adjustable catches.
- 5. Weather tight rubber gasket.
- 6. Slant top with 3" slope at no additional cost.
- 7. Optional sliding storage tray.

Model#	Size Width x Depth x Length	Weight LBS.
Full Size		
Trucks		
RV5818	18" x 18" x 58"	65UPS
RV5824	24" x 18" x 58"	80
Mini		
Trucks		
RV4814	14" x 14" x 48"	40UPS
RV4820	20" x 14" x 48"	50UPS
RVST	Storage Tray	6
Other I and	he Widthe & Donthe Avai	labla

#### Other Lengths, Widths & Depths Available

## "Where Workmanship Lasts A Lifetime"

#### **PROPERTY BOXES**

These all purpose chests will fit a wide range of requirements. Your tools and equipment are secured with padlock clasps. The lid can be used as a sturdy work surface when closed. Being lightweight, the box is very portable and spring loaded grab handles are standard. A lift-out sliding aluminum tool tray is included with each box. Options include a 2" padded seat cushion and caster wheels for rolling transport. Available in treadbrite or smooth aluminum finish.



#### Standard Features:

- Heavy-duty models use .080 treadbrite or .100 smooth aluminum. Please specify material. Medium duty model in .080 thickness smooth.
- Weather tight lid with padlock clasp (key style available).
- 4. Aluminum sliding and lift-out tool tray.

#### **ABOVE BODY SIDE BOXES**

These boxes are designed to mount on the pickup rail or the top side of a flatbed. The doors recess into a rubber gasket and machine chains hold doors level when open. A drip edge provides added weather protection. Mounting kits for easy installation are provided. Shelving available.



#### Standard Features:

- 1. 100 gauge aircraft grade aluminum. Welded seams.
- 2. Treadbrite aluminum construction (smooth also available).
- 3. Heavy-duty bolt on strap hinge.
- Special recessed stainless steel Tlatches with key locks. Two latches per door. Two doors available on 90" and longer boxes.
- Door chains to hold door level. All doors are recessed.
- 6. Tight fitting doors with rubber gaskets.
- 7. Drip edge over doors.

13"	
16"	
Size	Weight
<b>Overall Length</b>	LBS.
72"	60
84"	70
90"	75
96"	80
	16" Size Overall Length 72" 84" 90"

Model#	Size	Weight	
	Length x Height x Width		
PB3017	30" x 17" x 17"	40 UPS	
PB4021	40" x 21" x 21"	60 UPS	
PB4824	48" x 24" x 24"	84	
Medium			
Duty (.080)			
803017	30" x 17" x 17"	35 UPS	
804021	40" x 21" x 21"	45 UPS	
804824	48" x 24" x 24"	60	
Options			
PBXT	Extra Tray	3	
PBSC	Seat Cushion	2	
PBWW	Castor Wheels	10	

# Back Pack

**BACK PACK™** adds versatile, safe storage to your truck and does not interfere with normal truck operations such as: dumping, loading, and hauling. Available in both "I" & "L" configurations, the **BACK PACK™** features two shelves in the main compartment with easy access from either side.







#### BACK PACK™ FEATURES

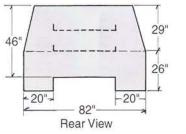
- All aircraft grade aluminum construction
- 1/8" diamond plate skin
- Bolt-on stainless steel hinges with two doors per side
- Full perimeter neoprene type door seals
- Includes two shelves with "]" hooks
- Smooth aluminum skin also available
- · Internal mounting sills
- 5 year workmanship / 10 year aluminum warranty
- Key lockable with adjustable catch
- Stainless steel T-handle locks
- Custom dimensions available
- · Optional slide-out trays

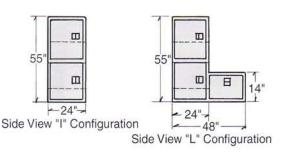
#### **"I" BACK PACK**

MODEL	LENGTH	HEIGHT	DEPTH
BP-124	24"	55"	82"
BPM-24	24"	67"	88"

#### "L" BACK PACK

MODEL	LENGTH	HEIGHT	DEPTH
BPL-48	48"	55"	82"
BPM-48	48"	67"	88"





Discover our complete product line... From farmers to the U.S. Army, ALUM-LINE has been recognized as a single source for a variety of aluminum products. Please inquire further about other great ALUM-LINE products:

### "Where Workmanship Lasts A Lifetime"

Visit Our website At: www.alumline.com



P.O. Box 59, Cresco, Iowa 52136 On Highway 9 West

Toll Free: 1-800-446-1407

Phone: 1-563-547-3247 Fax: 1-563-547-5366

- Contractor Toppers
- Service and Rescue Bodies
- Utility and Truck Beds
- Semi Cabguards and Accessories
- Enclosed Auto, Livestock and Utility Trailers
- Dog Boxes & Trailers

To ensure continual improvement ALUM-LINE reserves the right to make product changes.

Visit Our Web Site At: www.alumline.com